

Let's Get Started

THE 5 SECRETS TO FINDING YOUR DREAM WEDDING DRESS



TABLE OF CONTENTS

- 1. UNDERSTANDING YOUR STYLE AND SILHOUETTE
- NAVIGATING FABRIC AND EMBELLISHMENT OPTIONS
- 3. EXPLORING BUDGET-FRIENDLY SHOPPING STRATEGIES
- 4. INSIDER TIPS FOR STRESS-FREE DRESS FITTINGS
- 5. FINAL TOUCHES: ACCESSORIES AND ALTERATIONS

"Dive into 'The 5 Secrets to Finding Your Dream Wedding Dress' and unlock insider tips to effortlessly discover the perfect gown that reflects your style, flatters your figure, and ensures you shine on your special day."








HEY, I'M JULLIA

Welcome to "The 5 Secrets to Finding Your Dream Wedding Dress" - your essential guide to embarking on the journey towards discovering the gown of your dreams. Within these pages, you'll uncover invaluable insights, expert advice, and insider tips to navigate the world of wedding dress shopping with confidence and clarity. From understanding your unique style and silhouette to mastering the art of budget-friendly shopping and perfecting dress fittings, each chapter is designed to empower you on your quest for the perfect dress. Get ready to embark on an unforgettable bridal experience filled with excitement, discovery, and the promise of finding the gown that embodies your love story and celebrates your individuality.





UNDERSTANDING YOUR STYLE AND SILHOUETTE

Before embarking on your journey to find the perfect wedding dress, it's crucial to understand your unique style preferences and the most flattering silhouettes for your body type. This chapter will guide you through the process of discovering what truly resonates with you, ensuring your dress reflects personality and enhances your natural beauty on your special day.



IDENTIFYING YOUR STYLE PERSONALITY

Understanding your personal style preferences ensures your dress aligns with your overall wedding theme and vision.



CHOOSING THE PERFECT SILHOUETTE

Selecting a silhouette that complements your body shape enhances your confidence and comfort throughout the day.



CONSIDERING NECKLINES, SLEEVES, AND DETAILS

Exploring neckline options and sleeve styles allows you to highlight your favorite features and add personalized touches to your gown.

Begin by exploring various wedding dress styles, from classic and timeless to modern and trendy. Consider the neckline, sleeve length, and fabric options that resonate with your aesthetic. Then, determine your body shape and research silhouettes that are most flattering for you, whether it's an A-line, mermaid, ball gown, or sheath. Understanding these key elements will streamline your dress shopping experience and ensure you feel like the best version of yourself on your wedding day.

Choosing your wedding dress is like finding the perfect puzzle piece to complete the picture of your dream wedding vision.





NAVIGATING FABRIC AND EMBELLISHMENT OPTIONS

Selecting the right fabric and embellishments for your wedding dress can elevate its overall look and feel, making it truly unique to you. In this chapter, we'll explore the wide array of fabric choices and intricate embellishments available, empowering you to make informed decisions that align with your style and budget.




EXPLORING FABRIC VARIETIES

Understanding different fabric options helps you choose a dress that suits the season, venue, and desired level of comfort.



CONSIDERING EMBELLISHMENT TECHNIQUES

Exploring embellishments such as lace, beading, and embroidery adds texture and visual interest to your gown, creating a memorable look.



BALANCING STYLE WITH PRACTICALITY


Finding a balance between aesthetics and functionality ensures your dress is both stunning and practical for your wedding day activities.

Delve into the world of wedding dress fabrics, from luxurious silk and satin to lightweight chiffon and tulle. Consider factors such as breathability, drape, and durability to select the perfect fabric for your dream dress. Next, explore embellishment options, such as delicate lace appliqués, shimmering beadwork, or intricate embroidery, that reflect your personal style and wedding theme. Strike a balance between timeless elegance and modern trends, keeping in mind the practical aspects of your dress, such as ease of movement and maintenance.

Choosing fabric and embellishments for your wedding dress is like adding layers of paint to a canvas, each detail contributing to the masterpiece of your bridal ensemble.







EXPLORING BUDGET-FRIENDLY SHOPPING STRATEGIES

Navigating the process of finding your dream wedding dress while staying within your budget can challenging yet rewarding. In this chapter, we'll uncover savvy shopping strategies that allow you to maximize your budget without compromising on style or quality. By implementing tips, you these can confidently find the perfect dress while keeping your finances in check.





SETTING A REALISTIC BUDGET

Establishing a budget helps you prioritize your spending and ensures you find a dress that aligns with your financial goals.



EXPLORING AFFORDABLE ALTERNATIVES

Discovering budget-friendly options, such as sample sales, trunk shows, and pre-loved dresses, allows you to snag designer gowns at discounted prices.




NEGOTIATING AND CUSTOMIZING

Utilizing negotiation tactics and considering customization options enables you to tailor your dress to fit both your style preferences and budget constraints.

Begin by determining your overall wedding budget and allocating a reasonable portion for your dress. Research bridal stores and trunk shows offering discounts or promotions, and don't overlook the option of purchasing a sample dress or exploring pre-owned gown marketplaces for significant savings. When shopping, keep an open mind and be willing to negotiate with vendors for the best price. Consider simple alterations or customization options to enhance a more affordable dress, ensuring it meets your unique vision. With careful planning and strategic shopping, you can find a stunning wedding dress that doesn't break the bank.

Navigating budget-friendly wedding dress shopping is like embarking on a treasure hunt, where each discovery brings you closer to uncovering the gem that fits both your style and budget.







INSIDER TIPS FOR STRESS-FREE DRESS FITTINGS

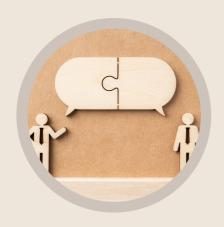
The dress fitting process is a pivotal part of your bridal journey, but it doesn't have to be stressful. In this chapter, we'll share insider tips and expert advice to ensure your dress fittings are a smooth and enjoyable experience. From scheduling appointments to communicating with your seamstress, you'll learn how to navigate each fitting with confidence and ease.





PLANNING AND SCHEDULING FITTINGS

Strategically scheduling fittings ensures ample time for alterations and minimizes last-minute stress leading up to your wedding day.



COMMUNICATING YOUR VISION

Effectively communicating your preferences and concerns with your seamstress fosters a collaborative relationship and ensures your dress fits like a glove.



MANAGING EXPECTATIONS

Understanding the fitting process and being prepared for minor adjustments empowers you to approach each fitting with patience and positivity.



Start by coordinating fittings with your bridal boutique or seamstress well in advance, allowing for multiple appointments to accommodate any necessary alterations. Prioritize clear communication during fittings, providing feedback on fit, comfort, and desired adjustments. Trust the expertise of your seamstress while also expressing any specific preferences or concerns you may have. Keep in mind that minor alterations are a normal part of the fitting process, and embrace each adjustment as a step towards achieving the perfect fit. By maintaining open communication and realistic expectations, you'll ensure a stress-free dress fitting experience from start to finish.

Navigating dress fittings is like fine-tuning a musical instrument, with each adjustment bringing your gown closer to harmonizing perfectly with your body and vision for your wedding day.







FINAL TOUCHES: ACCESSORIES AND ALTERATIONS

As you approach the final stages of preparing for your wedding day, attention to detail becomes paramount. In this chapter, we'll delve into the importance of accessories and alterations in completing your bridal look. From selecting the perfect veil to ensuring your dress fits flawlessly, these finishing touches will elevate your ensemble and leave you feeling radiant on your special day.





CHOOSING BRIDAL ACCESSORIES

Selecting accessories such as veils, jewelry, and shoes adds personality and polish to your bridal ensemble, enhancing your overall look.



PERFECTING DRESS ALTERATIONS

Working closely with your seamstress to achieve the ideal fit ensures you feel comfortable and confident as you walk down the aisle.



INCORPORATING PERSONAL TOUCHES

Infusing your bridal look with sentimental items or heirlooms adds a meaningful and unique element to your wedding day attire.

Explore a variety of bridal accessories to complement your dress and reflect your personal style, whether you opt for a classic veil, statement earrings, or a delicate sash. Schedule final dress fittings to fine-tune the fit and address any remaining alterations, ensuring your gown hugs your curves in all the right places. Consider incorporating sentimental touches, such as a family heirloom or embroidered initials, to add a personal and meaningful aspect to your ensemble. Embrace the opportunity to customize your look and make it uniquely yours, down to the smallest detail. With careful attention to accessories and alterations, you'll complete your bridal look with confidence and grace.

Selecting accessories and finalizing dress alterations is like adding the finishing touches to a masterpiece, each detail enhancing the overall beauty and impact of your bridal ensemble.





COMPLETE YOUR BRIDAL LOOK WITH \$100 OFF YOUR ACCESSORIES!

Congratulations on taking the first step towards finding your dream wedding dress! As a token of our appreciation, we're delighted to offer you a \$100 voucher to elevate your bridal ensemble with the perfect accessories. Whether you're searching for the perfect veil, sparkling jewelry, or elegant shoes, let us help you complete your look with our stunning collection.

Book your appointment now at www.julliabridal.com.au and indulge in the finishing touches that will make you feel like the radiant bride you've always envisioned. Don't miss out – enhance your bridal beauty today!

